

GOVERNMENT OF KARNATAKA

DEPARTMENT OF HEALTH & FAMILY WELFARE

COVID-19

MEDIA BULLETIN

DATE: 06.01.2023

The first case of Corona Virus infection, which has caused a pandemic resulting in catastrophic health implications and human miseries throughout the globe, was detected in state on 08.03.2020. It was a case of international traveler returning to Bengaluru Urban.

A robust surveillance system with elaborate contingency plan is in place for limiting the spread of the disease.

In the fight against COVID-19 pandemic an effective intervention in the form of COVID vaccination has been implemented in Karnataka since January 16th 2021 as per Government of India operational guidelines.

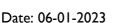
The state is addressing the ongoing challenge of COVID 19 through the 5 pillars of Management i.e., "Test- Track- Treat- Vaccinate and Adherence to COVID Appropriate Behaviour".

1	Today's Discharges	21
2	Total Discharges	4031646
3	Today's Tests Conducted	12549
4	Total Tests Conducted	69783686
5	New Cases Reported Today (05.01.2023, 00:00 to 23:59)	39
6	Total Active Cases	278
7	Today's Deaths Reported	0
8	Total Covid Deaths	40266
9	Total Positive Cases	4072232
10	Positivity Rate for the day (05.01.2023, 00:00 to 23:59)	0.31%
11	Weekly Total Positivity Rate [#]	0.29%
12	Case Fatality Rate (CFR) for the day (05.01.2023, 00:00 to 23:59)	0.00
13	Weekly Case Fatality Rate#	0.31%


From 31-12-2022 to 06.01.2023

		CUMULATIVE							
SI. No	Intl Airport	No of Intl flights	No of passengers	Passenger tested	Result Recived	Positive Reports	Positive (Jan - 2023)	Positive since 2020	
1	Bengaluru	29	4864	131	166	2	5	3603	
2	Managaluru	5	457	12	9	0	0	678	

	Particulars	Cumulative
Α	Total Passengers screened at Air ports	2154753
В	Total Passengers tested at Airports	68039









Source: CoWIN Portal district wise report									
	Day 720 (till 3:30 PM)	Cumulative (16.01.2021 to 06.01.2023							
Achievement of HCW 1st dose	0	766601							
Achievement of HCW 2nd dose	3	766890							
Achievement of HCW Precaution Dose	43	534120							
Achievement of FLW 1st dose	0	946333							
Achievement of FLW 2nd dose	5	949224							
Achievement of FLW Precaution Dose	95	599011							
Achievement of 12-14 years 1st dose	2	2324808							
Achievement of 12-14 years 2nd dose	1	2150141							
Achievement of 15-17 years 1st dose	64	2815212							
Achievement of 15-17 years 2nd dose	143	2713499							
Achievement of 18-44 years 1st dose	179	29386684							
Achievement of 18-44 years 2nd dose	721	29531471							
Achievement of 44-59yrs 1st dose	26	11599451							
Achievement of 44-59yrs 2nd dose	169	11768473							
Achievement of above 60 years 1st dose	11	7320590							
Achievement of above 60 years 2nd dose	57	7446565							
Achievement of 18+ years Precaution Dose	8435	5833548							
Achievement of 60+ years Precaution Dose	1013	3607746							
Achievement of > 45 years 1st dose	37	18920041							
Achievement of > 45 years 2nd dose	226	19215038							
Total 1st dose administered	282	55159679							
Total 2nd dose administered	1099	55326263							
Total Precaution Doses administered	9586	10574425							
Total Achievement	10967	121060367							
Severe AEFIs	0	2							
Serious AEFIs	0	23							

LABORATORY DATA

Test done details -05-01-2023

Date	Rapid Antigen Detection Test	RT PCR & Other methods	Total Test		
Today	4292	8257	12549		
Cumulative Total (For 2023 till today)	18479	34659	53138		
Cumulative Total (For 2022)	3165442	9977684	13143126		
Cumulative Total (For year 2021)	6954678	35436679	42391357		
Cumulative Total (for year 2020)	3726803	10469262	14196065		
Cumulative Total (Tilldate)	13865402	55918284	69783686		

	Genome Sequencing COVID -19 Variants identified till date.										
SI.	VacAval	March 20	21- Dec-2021	Jan-202	2- Oct-2022		r & December - 2022	Grand Total			
No.	VoC/VoI	VOC reported	% contribution	VOC reported	% contribution	VOC reported	% contribution	VOC reported	% contribution		
1	Alpha	156	3.50%	-	-	-		156	0.81%		
2	Beta	8	0.20%	-	-	-		8	0.04%		
3	Delta & its Sublineages	4027	90.70%	599	4.20%	0	0.00%	4626	24.20%		
4	Others (ETA/kappa/ pango/XBB)	184	4.10%	683	4.80%	296	57.60%	1163	6.09%		
5	Omicron of Which	66	1.50%	12852	90.90%	217	42.30%	13135	68.81%		
5a	i. BA1.1.529	62	93.90.%	1808	14.00%	0	0.00%	1870	14.23%		
5b	ii. BA1	4	6.10%	132	1.00%	0	0.00%	136	1.00%		
5c	iii. BA2	-		9681	75.30%	197	90.70%	9878	75.20%		
5d	iV. BA3*	-	-	19	0.14%	0	0.00%	19	0.14%		
5e	V. BA4*	-	-	102	0.79%	0	0.00%	102	0.77%		
5F	VI. BA5*	-	-	1110	8.60%	20	9.21%	1130	8.60%		
	Total	4441		14134		513		19088			

^{*}Data received from SSU.









Programmatic Updates

Mental Health Counselling Data (held on 05.01.2023)

No of patients counselled	Cumulative No of patients counselled
25	2807230

1	Karnataka has operationalised State Control Room & District Control Room for real time monitoring, address COWIN portal issues, AEFI queries and media scanning.
02	"Corona Watch" Mobile AP-P- can be downloaded from https://covid19.karnataka.gov. inIn this app you can see
	the spots visited by Positive Patients up to 14 days Prior to testing Positive. Also, it shows the nearest First
	Respondent Hospitals and Helpline numbers.
03	During the COVID-19 lockdown period, for assisting public on fever, cold, cough & respiratory
	Problems a unique helpline Number 14410 called "Apthamitra" has been started by Government of
	Karnataka. 210 lines have been reserved for receiving calls of COVID-19.
04	To know the Result of the Covid test using SRF ID, please followthe link-
	https://www.covidwar.karnataka.gov.in/service1

Appeal to Public: Any individual who has been in personal contact with COVID-19 infected person must remain in Home Isolation irrespective of having any symptoms or not. Also, should self-notify if symptomatic to nearest Government Hospital or free call "Aptamitra" Helpline 14410. Follow COVID appropriate behavior such as maintain personal hygiene, wear mask covering both nose and mouth, use tissue paper/handkerchief while coughing or sneezing, frequently wash hands with soap and water or use hand sanitizer, maintain social distance and avoid attending mass social gatherings etc.,

Help us to Help you ←-----Stay Home, Be Safe
Let us fight COVID-19 together

All the Guidelines and Advisories are available at State Health and Family Welfare Department Website:

https://karunadu.karnataka.gov.in/hfw/kannada/Pages/covid-19.aspx

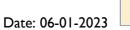
Govt. of Karnataka Official COVID-19 Information Website:

http://covid19.karnataka.gov.in

Date: 06-01-2023

COVID-19 Vaccination Program Information:

	District wise COVID-19 vaccination coverage Cumulative till 06.01.2023, 3:30 PM (Source: District wise coverage in CoWIN Portal)																				
		Printer.			Cı	ımulat	ive till							overage	in CoWI					1012 101	
	District	Achievem	ent Health C	are Worker	Achievem	ent Front L	ine Worker		ent of 12-14 ears		ent of 15-17 ears		ent of 18-44 ars	Achievement	of 45+ years	Achievement of 18+ years	Achievement of 60+ years		Total Ad	chievement	
l.No.		1st Dose	2nd Dose	Precaution Dose	1st Dose	2nd Dose	Precaution Dose	1st Dose	2nd Dose	1st Dose	2nd Dose	1st Dose	2nd Dose	1st Dose	2nd Dose	Precaution Dose	Precaution Dose	1st Dose	2nd Dose	Precaution Dose	Total Doses Administered
1	BBMP	210409	207200	97401	382025	373514	141873	297167	254118	361029	353436	5754932	5658259	2677432	2642070	732441	394797	9682994	9488597	1366512	20538103
2	Belagavi	44526	44844	38032	69152	69207	55706	188091	177662	232776	227489	2092856	2140967	1438569	1477566	344528	287056	4065970	4137735	725322	8929027
3	Mysore	40375	40872	26543	36040	36577	21297	109409	108266	135319	134846	1388730	1406934	1035407	1055077	431301	206092	2745280	2782572	685233	6213085
4	Bellary	22180	22584	19868	21521	21518	14441	126598	119997	157166	151417	1304583	1324366	749100	770178	359345	137808	2381148	2410060	531462	5322670
5	Tumkur	22969	23062	19790	20663	21941	14401	90168	81739	100647	96683	1077235	1077148	914854	927576	160276	110067	2226536	2228149	304534	4759219
6	Kalaburgi	23724	24003	13832	25976	26071	17100	120383	105082	151081	129026	1159284	1183278	658536	685718	111083	73294	2138984	2153178	215309	4507471
7	Vijayapura	16706	16989	12434	27565	27573	23824	100525	98473	118087	106920	1036439	1015591	640310	645015	232406	122403	1939632	1910561	391067	4241260
Ж	Dakshina Kannada	50264	48851	29889	14148	14561	12158	71764	67971	96000	95029	946211	954763	707620	712537	98977	86662	1886007	1893712	227686	4007405
9	Dharwad	22160	22249	19628	18316	18847	19950	74375	64792	84023	79554	902695	906972	567492	582441	171941	92451	1669061	1674855	303970	3647886
10	Hassan	17500	17787	14053	18294	18898	13669	51464	49004	60603	58069	734177	741304	610297	623256	216112	183698	1492335	1508318	427532	3428185
11	Mandya	15343	15590	13930	14440	15036	13517	54427	51484	60329	59906	691507	715171	633263	653012	214384	180877	1469309	1510199	422708	3402216
12	Bagalkot	18111	18316	13451	26214	26178	13561	81910	71988	93030	88348	840954	835576	538090	543629	99912	86654	1598309	1584035	213578	3395922
13	Raichur	14963	15288	13245	11493	11942	12078	86775	82066	82573	81047	873916	881139	465346	475106	179096	75153	1535066	1546588	279572	3361226
14	Bangalore Urban	35048	34239	20718	28904	30697	28761	56462	50752	62299	61204	949660	927867	388568	377248	204241	64804	1520941	1482007	318524	3321472
15	Chitradurga	13631	14280	14816	29999	29674	32931	60740	54835	75403	73263	700768	706573	541122	549356	134740	131202	1421663	1427981	313689	3163333
16	Shimoga	23171	22797	13616	18194	18047	9201	58274	49861	72257	69883	735734	729066	555580	562381	121545	73646	1463210	1452035	218008	3133253
17	Davanagere	15957	15940	11693	15942	16324	8337	54102	53396	79788	79120	697291	705275	519585	532533	191761	102180	1382665	1402588	313971	3099224
18	Bidar	13603	13863	11391	22582	22945	16743	73134	67095	87229	84570	739518	763636	487429	510201	92671	77109	1423495	1462310	197914	3083719
19	Kolar	14829	15154	13663	17450	18117	19125	55059	51969	76033	72651	721502	749666	452145	470824	185749	128624	1337018	1378381	347161	3062560
20	Haveri	9738	9896	8655	9052	9503	8378	59515	59135	76737	73309	727709	729946	460305	471124	111347	75562	1343056	1352913	203942	2899911
21	Koppal	10231	10362	11053	12268	12633	12469	67181	66478	84049	82472	626398	620403	355360	366365	196959	88234	1155487	1158713	308715	2622915
72	Uttar Kannada	15452	15546	13320	11067	11391	9312	44645	44058	57304	56262	575177	578167	472849	482315	126816	95006	1176494	1187739	244454	2608687
23	Udupi	24295	24328	18850	7315	7576	6851	35901	35876	49361	48957	510596	506820	463457	463225	132129	144368	1090925	1086782	302198	2479905
24	Chikkaballapur	9716	9917	8899	10768	11064	8792	44788	43144	59063	58221	546706	546238	417614	425193	175533	92059	1088655	1093777	285283	2467715
25	Yadgir	6254	6430	6406	17768	17807	12717	63198	52338	63322	58141	529596	547731	290149	306055	177828	59190	970287	988502	256141	2214930
26	Ramanagara	9262	9591	9084	12907	13415	13423	34080	31281	40080	38610	450354	462572	357856	365588	127242	119478	904539	921057	269227	2094823
27	Bangalore Rural	11353	11615	9587	17598	18578	15757	39917	37789	41382	40031	512804	552033	297292	297666	132870	50478	920346	957712	208692	2086750
28	Chikamagalur	10132	10313	8323	7874	8245	4874	33889	33572	42413	42150	423030	435023	379071	383927	120653	74624	896409	913230	208474	2018113
29	Gadag	10367	10521	9150	8980	9231	7015	41930	38755	59184	57720	487381	480139	313443	317528	79553	61582	921285	913894	157300	1992479
30	Chamarajanagar	7991	8109	7043	7016	7221	6387	30428	28833	32326	31756	427933	419777	351587	357627	108545	91858	857281	853323	213833	1924437
31	Kodagu	6341	6354	5757	4802	4893	4363	18509	18332	24319	23409	221008	229071	180313	182701	61564	40730	455292	464760	112414	1032466
	Total	766601	766890	534120	946333	949224	599011	2324808	2150141	2815212	2713499	29386684	29531471	18920041	19215038	5833548	3607746	55159679	55326263	10574425	121060367











	Districtwise Abstract of COVID-19										
SI. No	District Name	Today's Positives	Total Positives	Today's Discharges	Total Discharges	Total Active Cases	Today's Reported Covid Deaths	Total Covid Deaths	Death due to Non- Covid reasons#		
1	Bagalakote	0	41207	0	40838	0	0	369	0		
2	Ballari	0	117394	1	115604	1	0	1787	2		
3	Belagavi	0	101824	0	100815	1	0	1006	2		
4	Bengaluru Rural	1	80374	1	79460	2	0	912	0		
5	Bengaluru urban	30*	1876933	13	1859711	231	0	16990	1		
6	Bidar	0	30055	0	29631	0	0	420	4		
7	Chamarajanagara	2	44379	0	43838	2	0	528	11		
8	Chikkaballapura	0	56172	0	55709	0	0	462	1		
9	Chikkamagaluru	0	58083	2	57676	0	0	407	0		
10	Chitradurga	1	46599	0	46351	6	0	242	0		
11	Dakshina Kannada	0	137193	0	135330	1	0	1852	10		
12	Davanagere	0	58175	0	57547	0	0	628	0		
13	Dharwada	0	86392	0	84975	1	0	1409	7		
14	Gadag	0	30696	0	30357	0	0	339	0		
15	Hassana	2	145828	0	144514	3	0	1309	2		
16	Haveri	0	27226	0	26552 0		0	674	0		
17	Kalaburagi	0	77653	0	76762	0	0	891	0		
18	Kodagu	0	50860	1	50503	2	0	354	1		
19	Kolara	0	64202	0	63526	9	0	667	0		
20	Koppala	0	41586	0	41041	1	0	544	0		
21	Mandya	0	102448	1	101735	1	0	712	0		
22	Mysuru	0	233985	0	231407	5	0	2573	0		
23	Raichuru	0	46324	1	45954	1	0	369	0		
24	Ramanagara	0	31323	1	30974	0	0	349	0		
25	Shivamogga	1	84656	0	83505	5	0	1145	1		
26	Tumakuru	0	160876	0	159653	0	0	1223	0		
27	Udupi	2	96455	0	95900	5	0	550	0		
28	Uttara Kannada	0	72041	0	71221	1	0	819	0		
29	Vijayapura	0	41232	0	40710	0	0	522	0		
30	Yadagiri	0	30025	0	29814	0	0	211	0		
31	Others*	0	36	0	33	0	0	3	0		
	Total	39	4072232	21	4031646	278	0	40266	42		

 $^{{\}it ^{\Lambda}Others\ include\ Cases\ of\ other\ States\ and\ International\ Quarantined\ Passengers.}$ #Cumulative total of Non COVID deaths reported till today.}

^{*}Backlog cases approved by BBMP









Annexure – I

Today's Discharges									
Sl.No	District Name	Total	Patient Number*						
1	Bagalakote	0	0						
2	Ballari	1	4128424						
3	Belagavi	0	0						
4	Bengaluru Rural	1	4128495						
5	Bengaluru Urban	13	4128270 4128280 4128293 4128312 4128319 4128330 4128331 4128336 4128362 4128379 4128392 4128395 4128282						
6	Bidar	0	0						
7	Chamarajanagara	0	0						
8	Chikkaballapura	0	0						
9	Chikkamagaluru	2	4128481 4128490						
10	Chitradurga	0	0						
11	DakshinaKannada	0	0						
12	Davanagere	0	0						
13	Dharwada	0	0						
14	Gadag	0	0						
15	Hassana	0	0						
16	Haveri	0	0						
17	Kalaburagi	0	0						
18	Kodagu	1	4128475						
19	Kolara	0	0						
20	Koppala	0	0						
21	Mandya	1	4128473						
22	Mysuru	0	0						
23	Raichuru	1	4128414						
24	Ramanagara	1	4128533						
25	Shivamogga	0	0						
26	Tumakuru	0	0						
27	Udupi	0	0						
28	Uttara Kannada	0	0						
29	Vijayapura	0	0						
30	Yadagiri	0	0						
	Total	21							

^{*} Patient numbers are State P Code

Annexure – 2

No COVID-19 Death reported today.

